Mahindra & Mahindra Limited

Delivering Scale Investor Presentation May 2024



Governance Guidelines

- **No** UPSI will be shared during the meeting including sensitive financial data, future business strategies, or any information that could potentially impact the price of our company's securities.
- We shall not be discussing any specific financial figures or divulging future business strategies which have not been discussed before
- Information shared during the meeting shall be consistent and available to all participants and we will avoid selective disclosure to any investors or analysts
- We shall refrain from discussing any details or updates regarding ongoing investigations, audits, or legal matters.

This includes information that could affect our financial performance or regulatory standing.

Our DNA

Women empowerment



Environment







(annual tracking by businesses)

F

Governance





INSTITUTIONAL IiAS INVESTOR * **ADVISORY SERVICES** M&M recognized in "Leadership" category for 3rd straight year Mindset, People, Processes

Our Philosophy

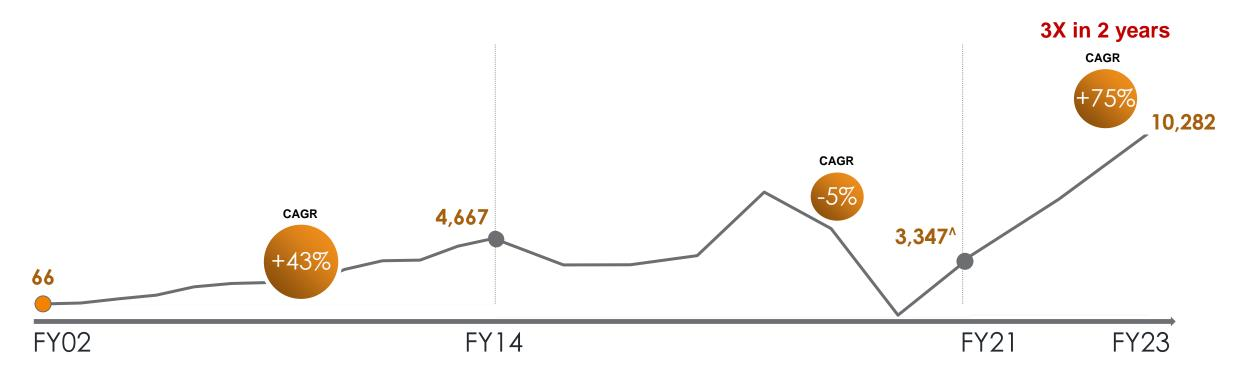
Drive positive change in the lives of our communities. Only when we enable others to rise will we rise.

#Together we rise

HISTORY OF VALUE CREATION

PAT Lens: History of value creation with accelerating trajectory

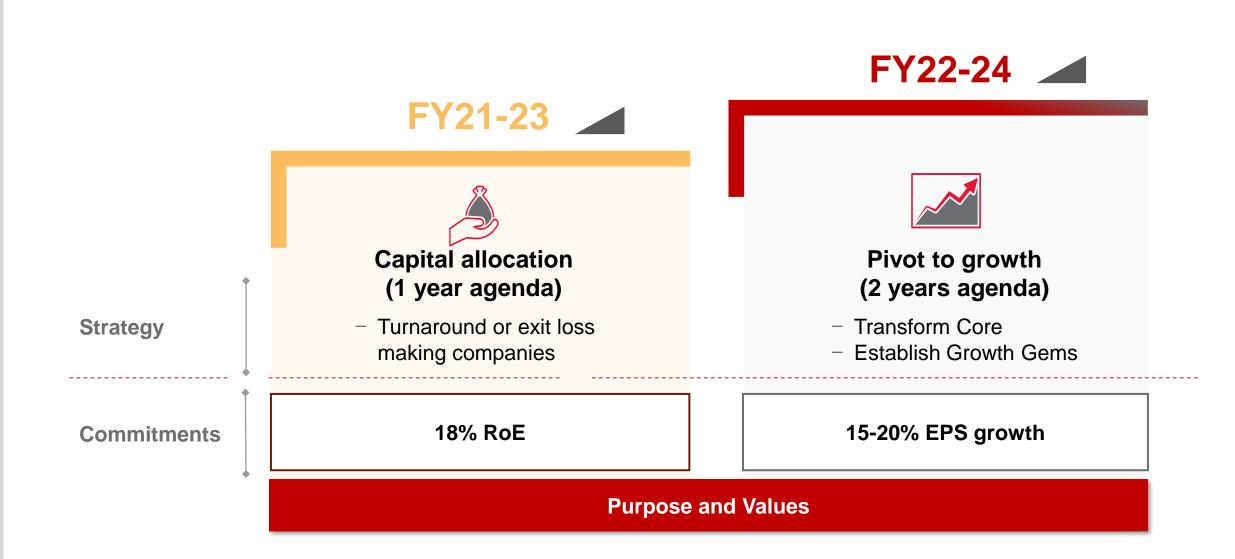
PAT* (Rs. Cr.) FY2002-2023



^ PAT after EI for continuing operations

5

OUR PATH TO VALUE CREATION



CAPITAL ALLOCATION

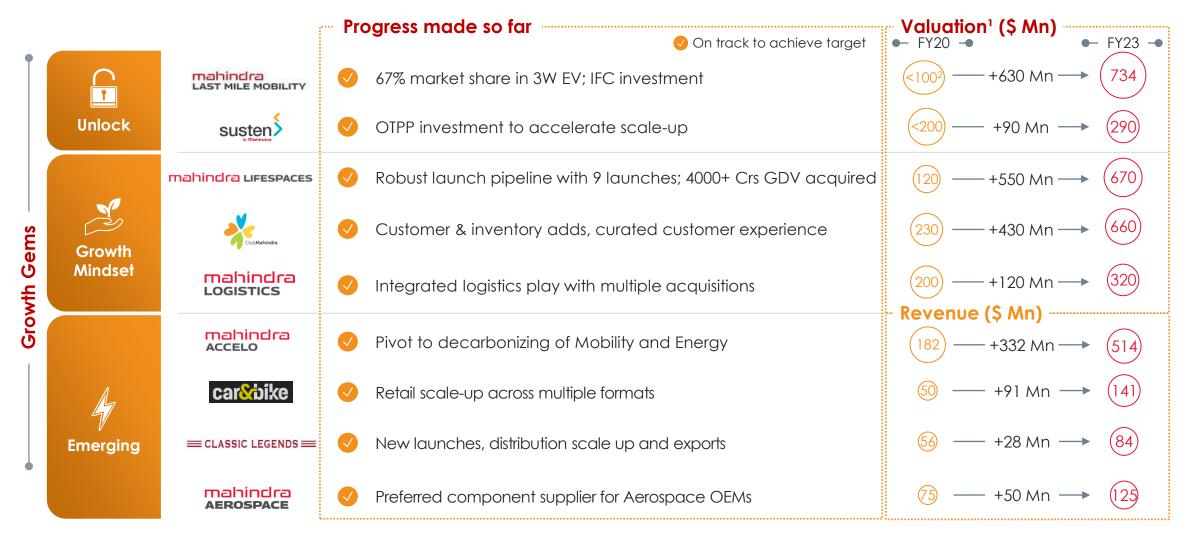


* FY23 PAT is for continuing operations and does not include any losses of exited entities. It excludes hyperinflation accounting impact of Rs 120 Cr for Turkish operations ^ International Auto & Farm operations; PAT After NCI, before El

PIVOT TO GROWTH ... TRANSFORMING the CORE

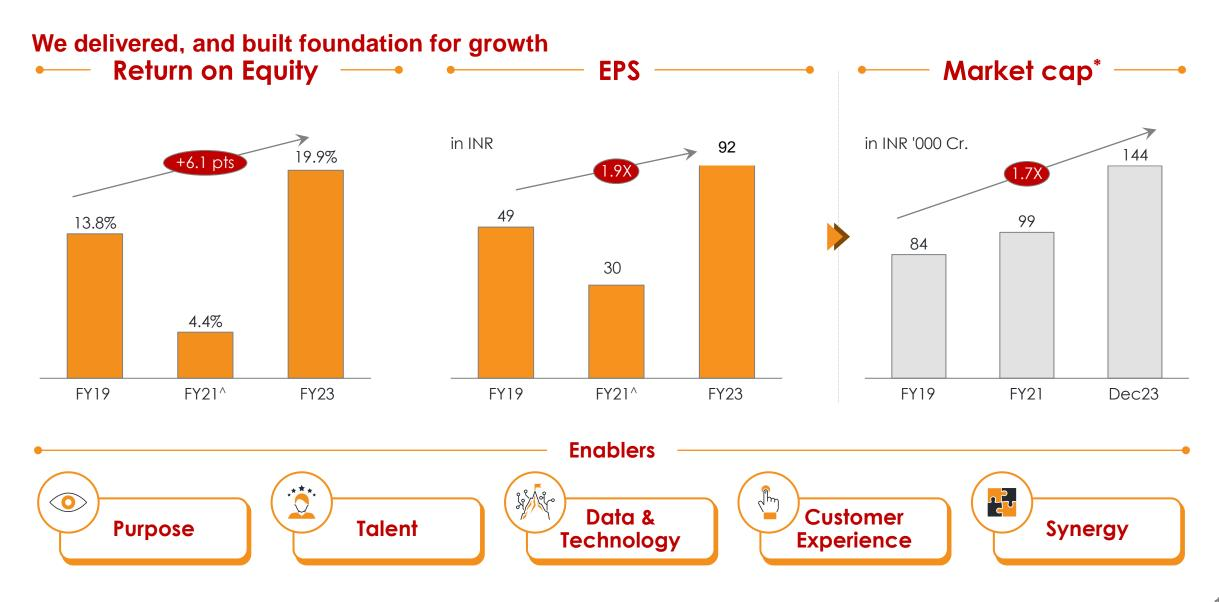


FY22 & FY23 – ...and establishing growth gems



 Closing value as of 31-March for corresponding years; 2. F20 Valuation based on rough estimate of Jeeto and 3 Wheelers ICE portfolio Note: For FY20: \$1 = INR 74.1; For FY23: \$1 = INR 81.7

REIGNITED VALUE CREATION



*M&M Limited market cap; Closing value as of 31 March for corresponding year for market cap ^Considering continuing operations

VALUE CREATION PATH FORWARD

Opportunity today?



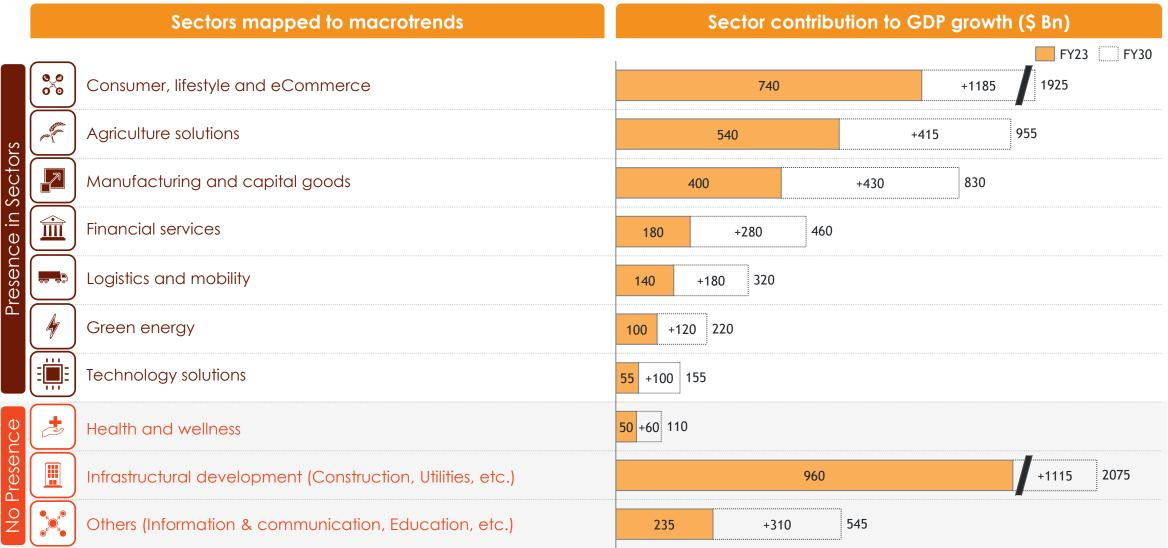




India is well positioned across global macrotrends Mahindra portfolio is aligned with India growth We are poised to make world class products at scale ... Global play

INDIA GROWTH OPPORTUNITIES

India will add \$4.2 Trillion to its GDP by 2030



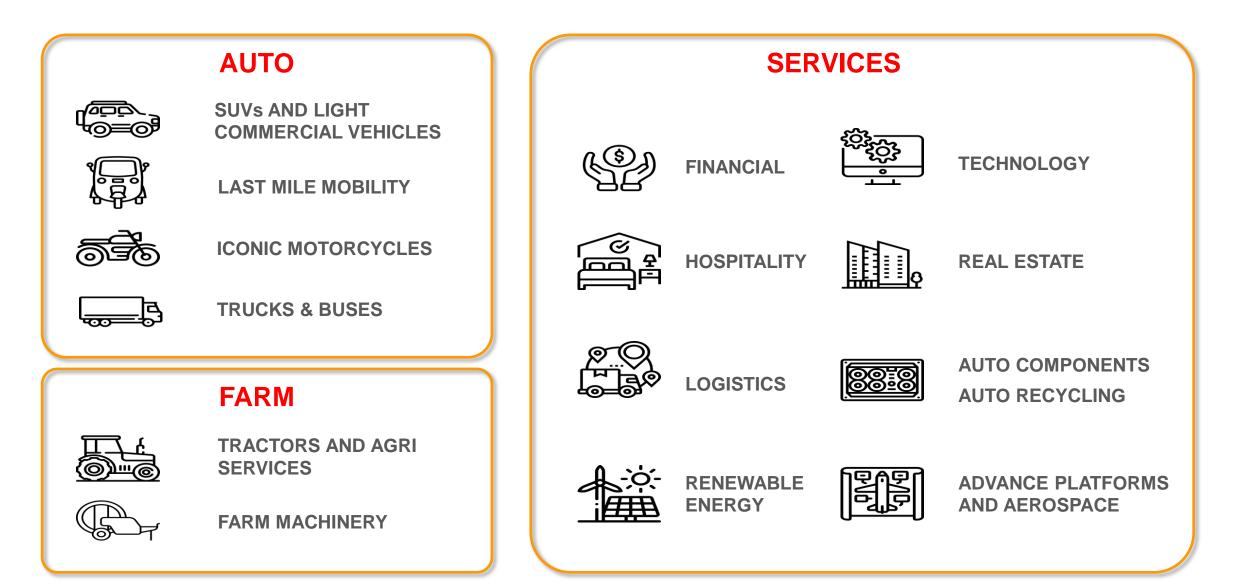
Note: Others includes Information and communication (\$132 Bn), Education (\$115 Bn), Extraction (\$33 Bn), Telecommunications (\$26 Bn), Publishing and broadcasting activities (\$7 Bn) Source: Oxford Economics

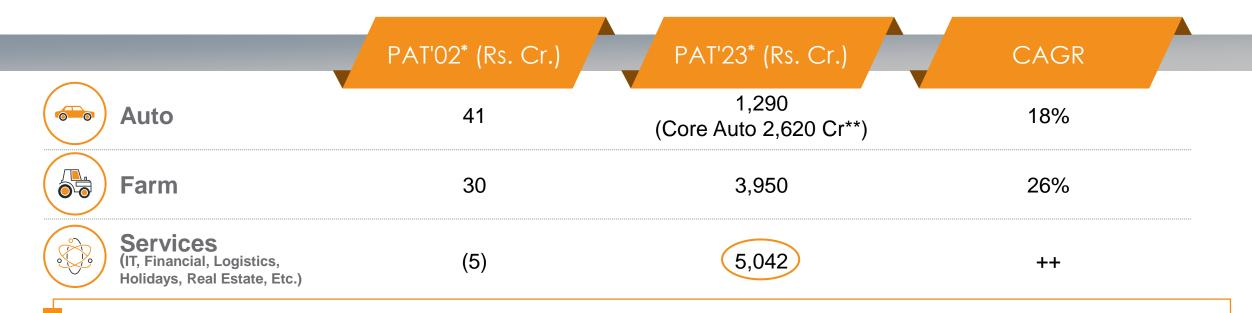
MAHINDRA PORTFOLIO ALIGNED WITH INDIA GROWTH

| | Sectors mapped to macrotrends | | Current portfolio | |
|---------------------|-------------------------------|-----------------------------------|-----------------------------|---|
| _ | | | • Core• | Growth Gems |
| | Q 0 0 0 | Consumer, lifestyle and eCommerce | | malhindra LIFESPACES |
| ٢S | | Agriculture solutions | mahindra TRACTORS | |
| Presence in Sectors | | Manufacturing and capital goods | SUVs LCVs | ELASSIC LEGENDS mahindra mahindra Accelo LAST MILE MOBILITY |
| ce in | | Financial services | mahindra FINANCE | |
| resen | | Logistics and mobility | | mahindra Logistics |
| ₽. | 4 | Green energy | | sustens |
| | | Technology solutions | TECH mahindra | |
| JCe | * | | No intended play at present | |
| Presence | | | No intended play at present | |
| No | | | No intended p | play at present |

Note: Others includes Extraction, Publishing and broadcasting activities, Education, Telecommunications, Information and communication

OUR PORTFOLIO ... TODAY





Why Services?

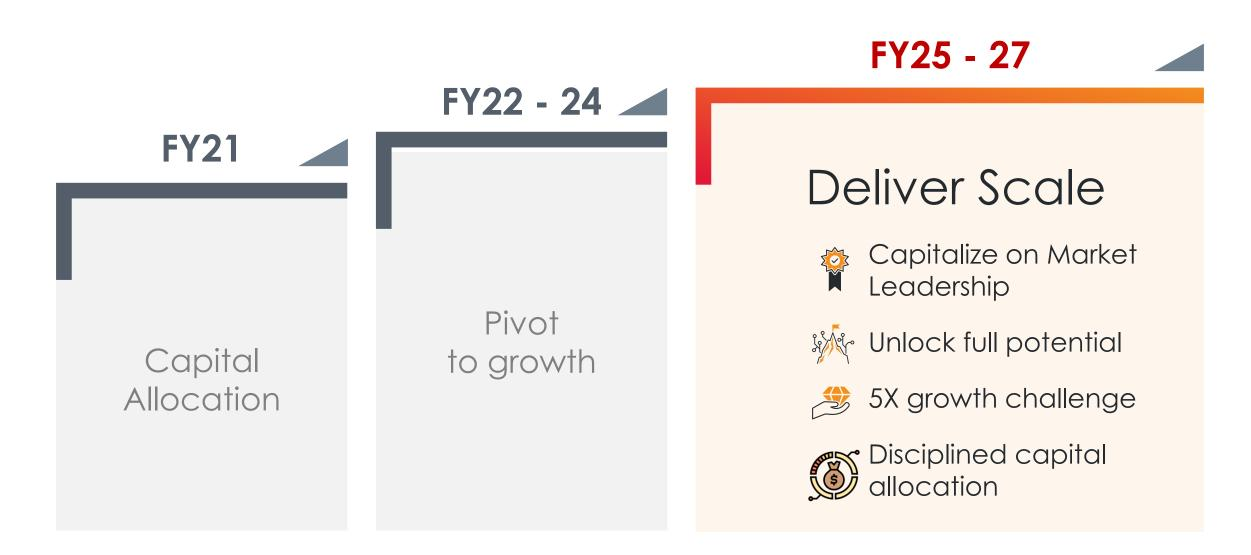
- Brand, Governance premium, Synergies with Core, Market reach and Talent
- Significant value creation[^] of ~ Rs 47K Cr over last 20 years
- Positioned to capitalize on macro trends driving growth in India (& globally)

** Core Auto here refers to consolidated Auto PAT before EI. EI items such as write-off in trucks and buses division, exit in PMTC result in 1,330 Cr reduction in Auto PAT for F23.

^{*} After Exceptional Items after Non-Controlling Interest

[^] PAT after El for continuing operations

STRATEGIC IMPERATIVES



DELIVER SCALE

| Capitalize on Market Leadership | Capitalize on Market Leadership | Unlock full potential |
|---|---|---|
| Auto | Farm | Services |
| SUVS LCVS Trucks & Buses PORT UTILITY VEHICLES | mahindra TRACTORS mahindra AGRI BUSINESS | TECH mahindra |
| | malnindra Farm Machinery | mahindra LIFESPACES mahindra LIFESPACES |
| | Growth Gems: 5X Challenge | |

CAPITALIZE ON MARKET LEADERSHIP ... AUTO & FARM

AUTO



Customer obsessed brands



Propel ICE SUVs with cutting edge products



Pioneer category creative E SUVs



Build a CV Moat



Go global





FARM



Significantly grow international business



Pioneering technology leadership



Scale Farm Machinery India exponentially



Leverage partnerships

At consolidated level
SUV Revenue market share

2. SUV Revenue market share

3. Does not include M&A

UNLOCK FULL POTENTIAL ... MAHINDRA FINANCE & TECH M





Improve asset quality



Digital transformation



Growth through diversification



High-impact Ecosystem partnerships

Tech Mahindra







Lead the market and drive 5G proliferation



Grow new age offerings



Augment Deep-Tech

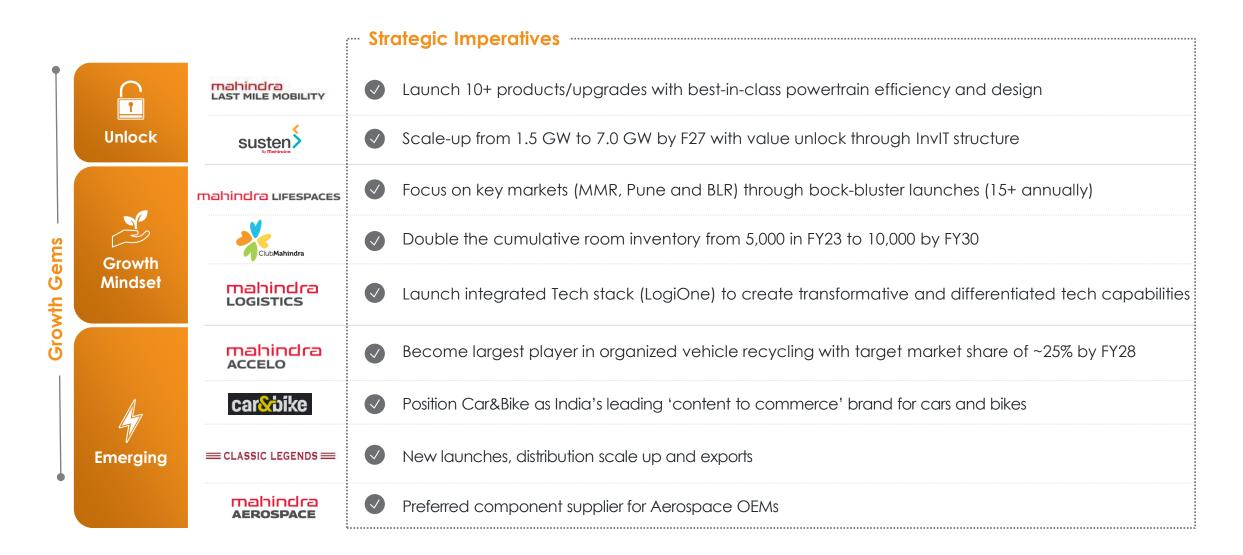
مړر

Drive synergy from portfolio companies

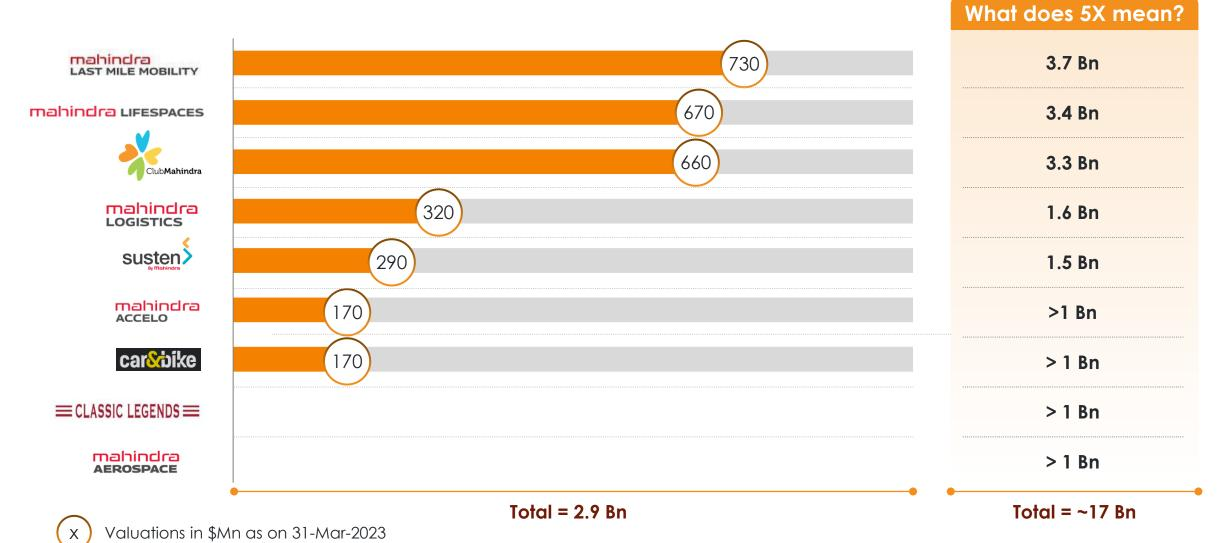
At consolidated level
SUV Revenue market share

Does not include M&A

5X CHALLENGE FOR GROWTH GEMS



5X CHALLENGE = SIGNIFICANT VALUE CREATION



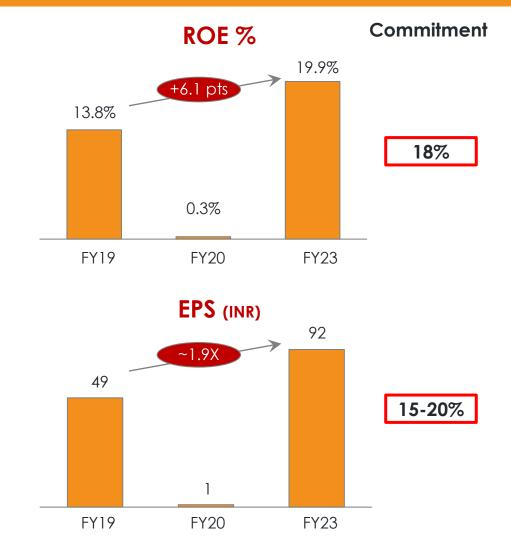
DISCIPLINED CAPITAL ALLOCATION



SUMMARY ... OUR ASPIRATION



Consistent delivery on commitments



THANK YOU